Secure Sparse Gradient Aggregation in Distributed Architectures

Mario van Rooij

UvA + TNO

The Netherlands
mariovanrooij@hotmail.com

Sabina van Rooij

TNO

The Hague, The Netherlands sabina.vanrooij@tno.nl

Henri Bouma

TNO

The Hague, The Netherlands henri.bouma@tno.nl

Andy Pimentel
University of Amsterdam
Amsterdam, The Netherlands
a.d.pimentel@uva.nl

Abstract—Federated Learning allows multiple parties to train a model collaboratively while keeping data locally. Two main concerns when using Federated Learning are communication costs and privacy. A technique proposed to significantly reduce communication costs and increase privacy is Partial Weight Sharing (PWS). However, this method is insecure due to the possibility to reconstruct the original data from the partial gradients, called inversion attacks. In this paper, we propose a novel method to successfully combine these PWS and Secure Multi-Party Computation, a method for increasing privacy. This is done by making clients share the same part of their gradient, and adding noise to those entries, which are canceled on aggregation. We show that this method does not decrease the accuracy compared to existing methods while preserving privacy.

Index Terms—Federated Learning, Security, Privacy, Distributed systems, IoT, Big Data, Secure Multi-Party Computation

I. INTRODUCTION

More, and differently distributed data often results in a more general and accurate machine learning model, but the rise in cyber attacks and leaks [1] and European privacy laws [2] make it more difficult and irresponsible to freely centralize medical [3], personal [4], and other sensitive data. This problem can be dealt with by using Federated Learning (FL), a method in which multiple parties, e.g. Internet of Things (IoT) devices, send their gradient or weights to a central server to update a model over many iterations while keeping the data locally.

Initial methods [5]–[7] assumed gradient vectors were safe to send to the central server, but research has shown the original data can be recovered from them [8]–[11]. In image analysis, the recovery of images from gradients is called an inversion attack.

A mechanism that can be used to counter such inversion attacks is Homomorphic Encryption (HE) [12]. However, HE significantly increases computational-, and communication costs, and only one adversary among the clients is needed to reveal gradients, as a common private key is used [12].

Another method, called Partial Weight Sharing (PWS), is a way of updating the model by sending only parts of the gradient [7], [13], [14], which also reduces communication costs significantly, an important aspect for large models [15]. Further reduction can be reached by quantization in integer values [16], [17]. A popular PWS method is Top_k , where

only the K entries of the largest magnitude of the gradient are shared. Deep Gradient Compression (DGC) [13] adds additional tricks but only shares 0.1% of the gradient while maintaining high accuracy. However, PWS by itself is not enough to protect against the server since a partially shared gradient can still be turned into the original image [12].

A different class of protection is the addition of noise to local gradients, a specific variant of which is Differential Privacy (DP) [18]. DP adds enough noise to a gradient to be protected against inversion attacks. DP has the disadvantage that it deteriorates accuracy [19].

Another method using noise by Bonawitz *et al.* [20] uses a secure sum to prevent inversion attacks. One client adds a noise vector to their gradient, and another client subtracts the same noise vector, and upon aggregation, these noises cancel out. This is a form of Secure Multi-Party Computation (S-MPC) since it reveals only the sum of the gradients and not the individual gradients. The benefit as compared to DP is that S-MPC does not deteriorate accuracy. However, it does not protect the global model against membership interference attacks [11]. Bonawitz *et al.* also found an efficient way of generating the noise vector by using a common seed, generated by an Elliptic Curve Diffie-Hellman (ECDH) key-exchange [21], for a pseudo-random number generator.

In this paper, we introduce two novel methods, called Secure Sparse Gradient Aggregation (SSGA) and a variant that deploys Deep Gradient Compression (SSGA-DGC).

Our novel Secure Sparse Gradient Aggregation (SSGA) and SSGA-Deep Gradient Compression (SSGA-DGC) methods make sparse PWS compatible with S-MPC to prevent direct inversion attacks and reduce communication costs. They do so by letting clients send the same part of their gradient and adding noise to those entries, which cancel on aggregation. Furthermore, we upgrade the security of the sparse method by only revealing the sum of the sparse gradients instead of the individual gradients. Lastly, we make an integer S-MPC scheme for safe aggregation suitable for real-valued numbers and analyze efficiency and total training time.

II. Метнор

This section first introduces the necessary preliminaries to the method. After this, the complete novel method is discussed. In Section II-A, the basics of FL and Top_k algorithm are

explained. Section II-B introduces how S-MPC can be used to hide gradient contributions of clients in FL. Lastly, Subsection II-C explains the proposed method, which is a combination of FL, S-MPC, and PWS.

A. PWS in FL

FL [5], [6] is an optimization technique, where multiple clients having their local data contribute to a model located on a server. The goal is to find w, the weights of the model, such that a loss function F(w) has the smallest value. A common tactic to achieve a minimum is to perform stochastic gradient descent (SGD) on the data [22], which moves the weights w towards a minimum of the loss in an iterative process. In FL, clients produce a gradient for every iteration from a minibatch. These gradients are then summed up and used to update the central model.

Let $\nabla_{k,t}$ be the gradient of client k in iteration t. To reach a minimum of F(w), weights are changed as follows:

$$w_{t+1} = w_t - \eta(t)v_t. (1)$$

where $\eta(t)$ is the learning rate, dependent on the iteration t, and v_t is the momentum given by:

$$v_{t+1} = \gamma v_t + \sum_{k=1}^{N} \nabla_{k,t},$$
 (2)

State-of-the-art optimizers like ADAM [23] introduce additional tricks, such as an adaptable learning rate, which can enhance the optimization process.

It is beneficial to compress the gradient using PWS, as communicating the full gradient tends to be a significant bottleneck in training a model. Top_k is one way of compressing the gradient, by replacing the term $\nabla_{k,t}$ in Equation 2 with the K entries largest in magnitude in the gradient [24], denoted $\text{Top}_k(\nabla_{k,t})$. Top_k works because the relevant information of the gradient is predominantly contained in the components largest in magnitude.

Whereas the normal Top_k algorithm discards the entries of the gradient which are not sent, a residual can be introduced to keep track of the entries which are not sent [25]. The residual at the start of round t is defined by:

$$R_{k,t} = R_{k,t-1} + \nabla_{k,t}. (3)$$

After communication of the $Top_K(R_{k,t-1})$, the communicated values are removed from the residual. So, in the proposed methods, instead of sending entries in the gradient which belong to the Top_k entries, the Top_k entries in the residual are chosen.

B. S-MPC and SGA

For the methods, parties require a shared, private key. A common key between clients-pairs to generate noise vectors efficiently can be generated using a Diffie-Hellman (DH) key exchange [21]. The seed for the pseudo-random number generator is refreshed every round by hashing. The key is

then used to sample the noises ϵ_{ki} between clients k and i, sampled uniformly from \mathbb{Z}_R . R is a parameter that determines the maximum integer number a client can contribute, R_U :

$$R_U = \lfloor \frac{R}{|\mathcal{C}|} \rfloor - 1,\tag{4}$$

where C is the pool of clients and |C| is the size of the client pool. The noises ϵ_{ki} are used to create the uniformly distributed vector message [20]:

$$P_{k,t} = \left(\nabla_{k,t} + \sum_{i \in \mathcal{C}, k < i} \epsilon_{ki} - \sum_{i \in \mathcal{C}, k > i} \epsilon_{ki}\right) \mod R, \quad (5)$$

where $\nabla_{k,t}$ is assumed to be of integer form. Integer conversion is addressed later on. $P_{k,t}$, is now sent to the server and the aggregation equals:

$$\sum_{k \in \mathcal{C}} P_{k,t} \mod R = \sum_{k \in \mathcal{C}} \nabla_{k,t} \mod R = \sum_{k \in \mathcal{C}} \nabla_{k,t}, \quad (6)$$

We call this way of sending gradients Secure Gradient Aggregation (SGA). When we refer to SGA as a method, the difference with SGD is the use of the encrypted and integer-converted gradients, created with Equation 5.

C. Secure Sparse Gradient Aggregation (SSGA)

To make S-MPC and PWS compatible, all clients have to send the same entries. This can be done by producing a mask for the gradient, which all clients have access to. Let M be such a mask, which is a vector with the same length as the gradient. Clients only send the gradient values where the mask has a value of 1. Every client applies it to its gradient and obtains the following quantity

$$P_{k,t}[M] = \left(\nabla_{k,t}[M] + \sum_{i \in C, k < i} \epsilon_{ki}[M] - \sum_{i \in C, k > i} \epsilon_{ki}[M]\right) \mod R,$$

$$(7)$$

where $\nabla_{k,t}$ is the gradient of client k in round t, ϵ_{ki} is the noise vector generated from a common private key between two clients, and $\nabla_{k,t}[M], \epsilon_{ki}[M], P_{k,t}[M]$ indicate the masked versions of $\nabla_{k,t}, \epsilon_{ki}$ and $P_{k,t}$, respectively. We can now calculate the sum of $P_{k,t}[M]$ over all clients:

$$\sum_{k \in \mathcal{C}} P_{k,t}[M] \mod R = \sum_{k \in \mathcal{C}} \nabla_{k,t}[M], \tag{8}$$

which can now be used to update the global model using Equation 1. The only difference is that the gradient, $\nabla_{k,t}$, is replaced with a sparse gradient, $\nabla_{k,t}[M]$.

Having combined S-MPC and PWS, a mask M has to be constructed such that applying the mask to all clients' gradients still makes the masked gradient contain large entries. It is constructed using a union $I = \bigcup_{k \in \mathcal{C}} i_k$, where i_k is the set of indices of gradient entries which exceed a threshold

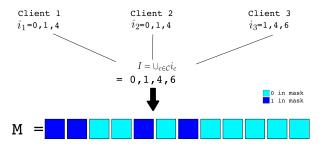


Fig. 1. Construction process of the masking array. It starts off with all clients contributing indices, after which the union is taken. From this union, a mask is constructed. It has the length of the gradient and depending on if the index is in the union it is set to 1 (in the union) or 0 (not in the union) a value is kept (1) or removed (0) when the mask is applied.

communicated by client k. The process is displayed in Figure 1. The procedure of obtaining a global mask can also be made anonymous by the use of S-MPC at the cost of extra communication. SSGA uses the Top_k algorithm to determine what entries should be sent by a client.

To maintain sparsity, there should be approximately $K \ll N$ unique indices in the union, where N is the number of entries in the gradient. To obtain approximately K indices in the union each client sends $\lfloor \frac{K}{|C|} \rfloor$ entries ensuring a maximum union size of K, and a minimum compression of $\frac{N}{K}$.

Using the residual as described in Sec. II-A also means that instead of sending the maximum value for their gradient, each client sends the maximum value of the residual every iteration. This way of sharing the local maximum of the residual is called an adaptive maximum. The quantity shared among clients is then given by:

$$P_{k,t}[M] = \left(R_{k,t}[M] + \sum_{i \in C, k < i} \epsilon_{ki}[M] - \sum_{i \in C, k > i} \epsilon_{ki}[M]\right) \mod R.$$

$$(9)$$

The scheme used by Bonawitz *et al.* [20] is incompatible with real-valued numbers, which is exactly what the residual consists of. By representing real numbers as integers, the scheme can still be used while being cryptographically secure. Given the largest magnitude of the residual over all clients, R_{max} , the real-valued numbers of the gradient are projected on an integer in \mathbb{Z}_{R_U+1} , where $-R_{max}$ maps to 0, and R_{max} maps to R_U . After this, the converted-, integer residuals of all clients are added up. Now the aggregated gradient is converted back to real numbers. An integer value in the aggregated gradient $|\mathcal{C}|R_U$ corresponds to $|\mathcal{C}|R_{max}$, whereas a value 0 corresponds to $-|\mathcal{C}|R_{max}$.

Lastly, we introduce a local momentum as inspired by DGC [13] and call this method SSGA-DGC. Local momentum helps to overcome momentum staleness, a phenomenon that occurs due to the sparse updates of the momentum [13]. The full algorithms are displayed in Algorithm 1. Note that terminology is different from the DGC paper [13].

Having a shared mask provides a communication benefit because all clients send the same $\approx K$ entries. In the normal Top_k algorithm the download size increases approximately linearly with the number of clients [26], [27]. In SSGA, the download size is a constant maximum as a function of the number of clients determined by how many indices are selected per client.

Algorithm 1 Secure Sparse Gradient Aggregation (SSGA) and SSGA-DGC algorithm. Lines containing □ are specific to SSGA, while lines containing ■ are specific to SSGA-DGC. During a number of iterations, a server receives updates from clients that it uses to update a central model. After every iteration, the server broadcasts the updated model to all the clients.

```
1: Clients C
  2: Establish common keys s_{k,i}
  3: for t = 1, 2, \dots N_{iterations} do
           for k = 1, 2, ..., N_{clients} in parallel do
  4:
                Calculate local gradient \nabla_{k,t} = \nabla_w f(w_t, x_{c,t})
  5:
                 Update residual R_{k,t} = R_{k,t-1} + \nabla_{k,t}
6:
                 Update local momentum u_{k,t} = \gamma u_{k,t-1} + \nabla_{k,t}
□7:
                 Update residual R_{k,t} = R_{k,t-1} + u_{k,t}
□8:
                i_{k,t} = Top_k indices of R_{k,t} \to \text{server}
  9:
                Server broadcast of I_{k,t} = \bigcup_{k \in \mathcal{C}} i_{k,t}
 10:
                Clients M[i] = 1 if i \in I_{k,t} else 0
 11:
                Generate noises \epsilon_{i,k} \forall i \neq k; i \in \mathcal{C} with keys
 12:
                P_{k,t} = R_{k,t}[M] + \sum_{i \in C, k < i} \epsilon_{k,i} - \sum_{i \in C, k > i} \epsilon_{k,i}
 13:
                P_{k,t} \to \text{server}
 14:
                Calculate new residual R_{k,t} = R_{k,t} [\neg M]
 15:
 16:
           end for
             Server momentum m_{t+1} = \gamma m_t + \sum_{k \in \mathcal{C}} P_{k,t}
□17:
             Server changes weights w_{t+1} = w_t - \eta m_{t+1}
□18:
■19:
             Server aggregates w_{t+1} = w_t - \eta \sum_{k \in \mathcal{C}} P_{k,t}
           w_{t+1} \to \text{clients}
 20:
 21: end for
```

III. EXPERIMENTS AND RESULTS

This section describes the soft-, and hardware used in the project, what benchmarks were performed, and what the outcomes were.

A. Experimental Setup

Experiments measuring time were performed on a single machine, where all clients were simulated with one NVIDIA GTX 1080 ti, having one Intel® Xeon® Bronze 3104 core to perform CPU operations. To implement the novel method, we used Horovod [28], Pytorch [29], and TinyEC¹. For the key establishment, we used the brainpoolP256r1 elliptic curve [30]. Experiments used the CIFAR-10 dataset [31] with a Resnet-110 model architecture training 200 epochs unless indicated that the TinyImagenet dataset [32] was used, which used a Resnet-50 model with 50 epochs of training. Datasets were always randomly split among 4 clients while there was

¹https://github.com/alexmgr/tinyec/

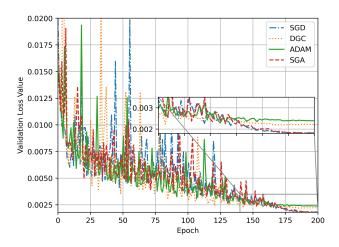


Fig. 2. Validation loss curves for the SGD, SGA, DGC, and ADAM algorithms on CIFAR-10. The curve was taken from a single client in a single run of the experiment.

a common validation-, and test set. The batch size used was 128. The learning rate for SGD and SSGA was set to 0.02 and for SSGA-DGC 0.1. For TinyImagenet the learning rate was 0.0125. The learning rate decayed over the epochs to 0 using a cosine scheduler. For CIFAR-10 a weight decay of 0.01 was used, while for TinyImageNet it was 0.001. A gradient momentum of 0.9 was used wherever momentum was involved. The floating point numbers are projected onto 32-bit integers.

B. DGC

DGC serves as a good baseline for comparison to the novel methods, since it preserves accuracy while significantly compressing the gradient. Yet it was unclear what baseline DGC is compared to in the original paper. It is important to establish what method was used to see if DGC actually performs as well as other state-of-the-art gradient-descent algorithms. We hypothesize that DGC does not have higher accuracy than state-of-the-art-gradient-descent algorithms on the CIFAR-10 dataset. We reproduce the results in DGC and compare them to the SGD, SGA², and ADAM optimizer [33]. To verify the results in the original paper on DGC, we train a model using the baselines and DGC and compare it using accuracy.

Figure 2 shows the validation loss curve as a function of the number of epochs for the CIFAR-10 dataset. Initially, DGC converges faster than SGD and ADAM, but in the final epochs, SGD has a lower value for the loss function.

To further assess the quality of the different optimizers we looked at the accuracy. Figure 3 shows the accuracy with the respective standard deviation obtained over 5 experiments for ADAM, SGD, SGD, and DGC in the FL setting. We can observe that DGC outperforms ADAM by around 2%,

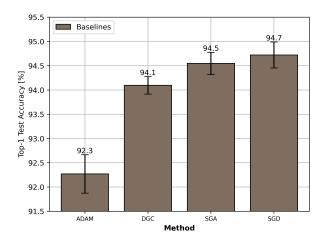


Fig. 3. Test accuracies for ADAM, DGC, SGA, and SGD on CIFAR-10. The error bar indicates the standard deviation over 5 experiments.

but is outperformed by SGD by 0.6%. Furthermore, SGA shows no significant decline as compared to SGD. To prove statistical significance the Welch-t-test is used. The mean of DGC significantly differed from all other methods (p < 0.01). When comparing the results to the DGC paper [13] it can be observed that a similar accuracy is reached as compared to the paper (93.87% in the paper). In every case a lower test-loss results in higher accuracy. This establishes that the optimizer used in the baseline of DGC was a state-of-the-art optimizer, but that SGA and SGD outperform DGC.

C. Topk and Random Masks

In SSGA and SSGA-SGC masks are used to ensure the same entries are shared. These masks have to be computed and communicated by the clients. Random masks, therefore, reduce overhead and computation. We hypothesize that random masks will diverge, and reach a lower accuracy than the use of Top_k masks. To assess the added value of Top_k masks, we let one group use random masks, and another Top_k masks (selection of highest magnitude entries). Using the Top_k mechanism, both SSGA and SSGA-DGC converge, while the mechanism using random masks diverges. When the learning rate was lowered the accuracy was stuck around 10%, the amount that would be correctly guessed randomly. This confirms that for SSGA and SSGA-DGC, the Top_k masks are needed.

D. Fixed global maximum

In SSGA, as well as SSGA-DGC clients share the maximum value of their residual entries every iteration. By doing this, the quantization error is minimized. However, this conversion might potentially reveal something about the distribution of the clients residual. Therefore, it may be desirable if the clients had a fixed maximum value that can be contributed every round. This can be achieved by setting a maximum value before the algorithm starts and letting clients send values no larger than this value, by use of clipping.

²Note that the only difference between SGD and SGA is the secure aggregation

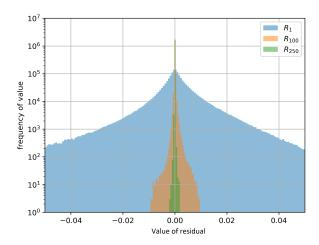


Fig. 4. Distribution of the residual at three different steps of the training process obtained on CIFAR-10. The x in R_x indicates the residual was obtained in iteration x.

One problem with a fixed maximum is that the distribution of residuals changes over the training process. At the start of training, residuals often have a larger standard deviation (see Figure 4), whereas later in the process the standard deviation becomes smaller. Furthermore, it is known that for different models gradient distributions are also different, and therefore it can be difficult to set a maximum value by hand. Lastly, the compression impacts the distribution of the residual. The higher the compression, the more the values will add up while not being sent, making the distribution wider.

To assess the impact of using a fixed value for the maximum residual value, different maximum values were used and the accuracy was measured. It is expected that the accuracy reached using a fixed value is significantly lower than the original SSGA, and SSGA-DGC with adaptive maximum

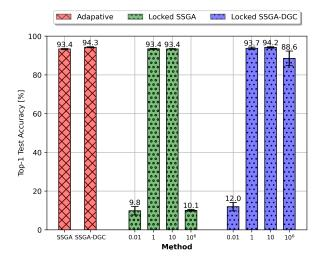


Fig. 5. Final accuracy for SSGA, and SSGA-DGC using no fixed maximum value, and using different fixed maximum values. 4 clients were simulated on the CIFAR-10 dataset with a ResNet-110 and $400\times$ compression. The bars having 10% accuracy did not converge.

values.

Figure 5 displays the final accuracy for the baselines using the adaptive maximum (left), SSGA using different maximum values (middle), and SSGA-DGC using different maximum values (right). We can see that in cases where an unsuited maximum value is chosen, there is a significant decline in accuracy and that there are two areas of decline. One where the maximum integer is too large, and one where it is too small

The graph shows that there is an optimal global maximum that reaches a similar accuracy as compared to the adaptive maximum strategy. We can conclude that fixing the global maximum harms accuracy when the wrong maximum value is chosen. The security risk introduced by the adaptive minimum is minimal, as a single value cannot possibly reveal a lot of information about the data.

E. SSGA Accuracy

To assess the quality of the SSGA, and SSG-DGC optimizers we train on CIFAR-10 for different compression ratios. To evaluate the accuracy, the methods are compared to the baselines established in Sec. III-B. We hypothesize that SSGA and SSGA-DGC have similar accuracy to DGC with a comparable compression ratio and that a higher compression ratio decreases the accuracy of both SSGA and SSGA-DGC. SSGA and SSGA-DGC with a 200× compression ratio are compared to DGC because the communication costs are similar. Figure 6 shows the accuracy for the baselines and novel methods. To indicate compression of 200x, we add the suffix 200 to the method, e.g. SSGA-200. First, there is no significant decline in accuracy for both SSGA-200 and SSGA-DGC-200 compared to DGC. Furthermore, we can see that both methods show a decline as a function of the compression rate. At $400\times$ compression, SSGA seems to decline but, although SSGA-

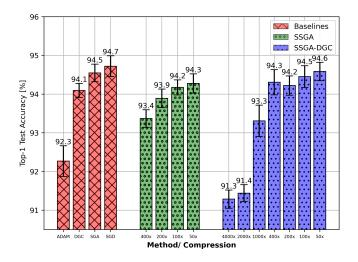


Fig. 6. Test accuracies for baseline methods, SSGA, and SSGA-DGC in the FL setting using 4 clients on the CIFAR-10 data-set. Baselines are repeated for easier comparison. The error in the mean is given by the standard deviation obtained over 5 experiments.

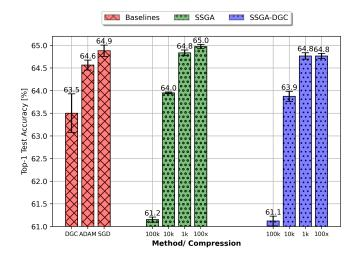


Fig. 7. Test accuracies for baseline methods, SSGA, and SSGA-DGC in the FL setting using 4 clients on the TinyImageNet data-set. k here stands for 1.000 e.g. 100k = 100.000.

DGC-400 is much more efficient than DGC, its accuracy does not decline significantly.

To further investigate the methods, the accuracy is assessed on TinyImagenet. The model is only finetuned, meaning that only the last fully connected layer is trained and the rest of the layers are frozen. This last layer consists of $(512 \times 4) \times 200$ weights. Figure 7 shows that SSGA and SSGA-DGC reach a similar accuracy to each other at every compression ratio. A Welch-t-test shows that SSGA-DGC outperforms SSGA at 50,100, and $400 \times$ compression. It also shows that there is no significant decline as compared to SGD at $100\times$ -, and $1.000\times$ compression. As compared to DGC, SSGA and SSGA-DGC perform significantly better at 1.000× compression, and worst at 100.000× compression. From this first experiment in Sec. III-E we can conclude that SSGA and SSGA-DGC perform similar to or better than DGC and that the accuracy declines as the compression ratio increases. Furthermore, SSGA and SSGA-DGC can withstand higher compression ratios than DGC before a significant decline in accuracy is observed.

F. Effect of Residual

The next experiment measures the effect of the residual. We compare SSGA to SSGA without a residual, measuring the effect of the residual on the accuracy. We hypothesize that a

TABLE I
ACCURACY FOR THE BASELINE OPTIMIZERS ON THE CIFAR-10 DATASET
USING A RESNET-110 WITH 4 CLIENTS.

Method	Accuracy [%]
SGD	94.72 ± 0.27
SSGA-DGC-400	94.31 ± 0.32
SSGA-DGC-200	94.22 ± 0.25
DGC	94.10 ± 0.18
SSGA-200	93.89 ± 0.24
SSGA-200-no-residual	82.00 ± 0.39

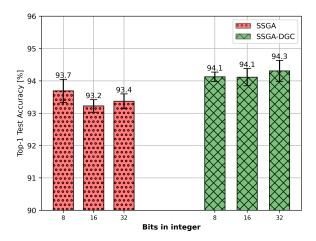


Fig. 8. Accuracy on the CIFAR-10 dataset of SSGA, and SSGA-DGC using different integer types to project the real numbers onto. We can see that the accuracy is not significantly impacted when different integer types are used.

residual is important to maintain accuracy. To assess the effect of the residual on the accuracy in SSGA an experiment is performed without the residual. The experiment uses CIFAR-10 with $200\times$ compression. The result is shown in Table I under the name SSGA-200-no-residual. Removing the residual from SSGA-200 results in a negative effect on the accuracy. There was a 12.2% decline in accuracy as compared to SSGA-200. Therefore, we conclude that the residual mechanism plays an important part in the preservation of accuracy.

G. Quantization on Different Data-Types

As SSGA and SSGA-DGC use integers to project the real numbers onto, different integer types can be used. In the standard SSGA and SSGA-DGC signed int-32 is used. Using integer types with more bits results in higher accuracy in calculating the sum of the residual, but also increases communication costs. Therefore, we are interested in establishing the effect of using smaller integer values on the accuracy of a model. The value that changes is R_U in Equation 4 since R is determined by the number of bits in the integer. We expect unsigned int-16, and unsigned int-8 to result in a lower accuracy when training a model. Different data types are used on CIFAR-10 with $400 \times$ compression. Note that the outcome of this experiment may be different when using more than 4 clients. As unsigned int-16, and unsigned int-8 are not supported by Nvidia NCCL operations, we simply use signed int-32, but restrict the maximum value to simulate integers having a smaller number of bits.

Figure 8 shows the results for the two methods for different integer types (int-32, uint-16, uint-8). A Welch-t-test revealed that there was no significant impact on the accuracy of using different integers. Therefore, it would be beneficial to work with uint-16 or uint-8, when the NCCL allreduce operations are available in NCCL.

TABLE II

ENERGY USE AND TRAINING TIME OF DIFFERENT METHODS ON CIFAR-10. THE ERROR ON THE GPU ENERGY USAGE AND TOTAL TRAINING TIME IS GIVEN BY THE STANDARD DEVIATION OVER 3 RUNS.

Method	GPU Energy Usage (kWh)	Total Training time (s)
SGD	0.8433 ± 0.0022	4502 ± 10
DGC	1.108 ± 0.029	5405 ± 19
SSGA-200	1.027 ± 0.003	6062 ± 16
SSGA-DGC-200	0.9502 ± 0.0011	5338 ± 3

H. Energy- and Time-Efficiency

Lastly, we assess the communication and computational costs of the novel methods in two experiments. This is relevant because the algorithm should either be more efficient computationally, more accurate, or more secure (while preserving accuracy as compared to other methods) than other optimizers. In the first experiment the training time and GPU energy usage are measured for a full training cycle for SGD, SSGA, SSGA-DGC, and DGC, to determine the efficiency of the different methods. As communication time will be negligible in the following experiment due to an extremely fast network, our hypothesis of energy use and computation has to be based on the computational side. The computational efficiency is measured by training the different methods on CIFAR-10 on an 82 Gbps network, measured using the OSU microbenchmark (OSU-Micro-Benchmarks/5.7.1-gompi-2021a-CUDA-11.3.1), taking the highest average result over 100 runs as the network speed. During the training process, the GPU usage is sampled using WandB [34] to measure how active the GPUs are during training. The curve is then integrated to obtain energy usage. The total training time is the complete runtime of the algorithm, including key establishment, training, test, and validation. Table II shows the total training time and GPU energy usage for the different methods. The most efficient method is SGD, which uses significantly less energy and takes significantly less time to train the model. Lower training time is caused by an extremely low communication time, as a single machine was used to simulate all 4 clients. When comparing the energy use of the sparse methods, we can observe that DGC uses the most energy, SSGA-200× comes after that with a 7% decrease as compared to DGC, and SSGA-DGC is the most efficient with a 14% decrease as compared to DGC. Therefore we can conclude that SSGA-200×, and SSGA-DGC-200× use significantly less GPU energy than DGC. When comparing total training times, SSGA-DGC- $200 \times$ is also significantly faster than DGC. On the other hand, SSGA-200× has a larger training time than DGC.

The second experiment models the training times for SSGA, SSGA-DGC, and SGD for different network speeds. In this case, we expect SSGA, and SSGA-DGC to outperform SGD in total training time on slow networks. The reason for this is that in slower networks communication takes longer, and since SSGA and SSGA-DGC compress the communicated information, communication takes significantly less time on slow networks for the methods as compared to methods that do not compress the gradient, like SGD. To determine on

what kind of networks SSGA and SSGA-DGC start getting useful we model the time it takes to complete training on different networks. This is done using two assumptions. First of all, we assume that all clients have the same computational power. Secondly, we assume only the NCCL_Allgather and NCCL_Allreduce operations in the Horovod logging files scale linearly with the network speed (e.g. a 2× slower network takes $2\times$ as long). We performed a measurement on SSGA and SSGA-DGC on CIFAR-10 with an 82 Gbps network. The modeled training time as a function of the network speed is displayed in Figure 9. SGD has a lower computation time than SSGA, but SSGA and SSGA-DGC have a lower communication time. In slow networks, this means that SSGA and SSGA-DGC outperform SGD in total training time. The total training time is lower for SSGA and SSGA-DGC in networks having a speed of 1Gbps. We can conclude that for network bandwidth smaller than 1 Gbps, SSGA-DGC and SSGA both outperform SGD in training time using this specific setting.

IV. CONCLUSION AND FUTURE WORK

Our novel SSGA and SSGA-DGC methods make PWS compatible with secure S-MPC to prevent direct inversion attacks and significantly reduce communication costs. They do so by making clients share the same part of their gradient and adding noise to those entries, which cancel each other out on aggregation. The novel methods reveal only the sum of the sent sparse residuals, while individual residuals are protected. Our method uses a residual mechanism with a Top_k mask construction mechanism to reach optimal accuracy, while reducing vulnerabilities and communication costs by using quantization on integers. Using our method, communication costs are significantly lowered while accuracy is preserved or even improved compared to the SGD and ADAM optimizers. We show that the novel method can handle $1.000 \times$

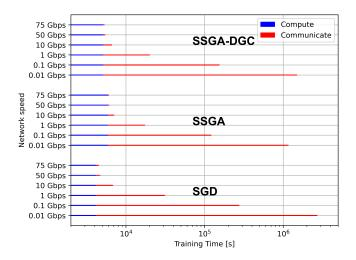


Fig. 9. modeled training time for the two different methods using different network speeds. SGD has a lower training time for high network speeds, whereas SSGA has a lower training time for slower networks. The gradient was compressed 200×. The error in the communication time was negligible.

compression without a significant decline in accuracy for finetuning. The method is useful compared to SGD on 1Gbps networks or slower, when the increased computation time of SSGA and SSGA-DGC is overtaken by the increased communication time. The proposed method has a constant download size as a function of the number of clients, whereas other methods scale approximately linearly with the number of clients. Future work could include experimentally determining whether SSGA and SSGA-DGC hold up against inversion attacks, and benchmarking the methods on different datasets. It would also be helpful to further improve the current approach with the possibility of dropouts, by additional secret sharing [20].

REFERENCES

- J. Clement, "Annual number of data breaches and exposed records in the united states from 2005 to 2019," 2020.
- [2] A. Deac et al., "Regulation (eu) 2016/679 of the european parliament and of the council on the protection of individuals with regard to the processing of personal data and the free movement of these data," Perspectives of Law and Public Administration, vol. 7, no. 2, pp. 151– 156, 2018.
- [3] M. J. Sheller, B. Edwards, G. A. Reina *et al.*, "Federated learning in medicine: facilitating multi-institutional collaborations without sharing patient data," *Scientific reports*, vol. 10, no. 1, pp. 1–12, 2020.
- [4] H. Bouma, A. Reuter, P. Brouwer, George et al., "Authentication of travel and breeder documents," in Counterterrorism, Crime Fighting, Forensics, and Surveillance Technologies V, vol. 11869. SPIE, 2021, pp. 38–53.
- [5] N. Rieke, J. Hancox, W. Li et al., "The future of digital health with federated learning," NPJ digital medicine, vol. 3, no. 1, pp. 1–7, 2020.
- [6] C. Zhang, Y. Xie, H. Bai et al., "A survey on federated learning," Knowledge-Based Systems, vol. 216, p. 106775, 2021.
- [7] I. Dayan, H. R. Roth, A. Zhong *et al.*, "Federated learning for predicting clinical outcomes in patients with covid-19," *Nature medicine*, vol. 27, no. 10, pp. 1735–1743, 2021.
- [8] J. Geiping, H. Bauermeister, H. Dröge, and M. Moeller, "Inverting gradients-how easy is it to break privacy in federated learning?" Advances in Neural Information Processing Systems, vol. 33, pp. 16937– 16947, 2020.
- [9] H. Yin, A. Mallya, A. Vahdat et al., "See through gradients: Image batch recovery via gradinversion," in Proc. IEEE/CVF Conf. on Computer Vision and Pattern Recognition, 2021, pp. 16337–16346.
- [10] Y. Huang, S. Gupta, Z. Song et al., "Evaluating gradient inversion attacks and defenses in federated learning," Advances in Neural Information Processing Systems, vol. 34, 2021.
- [11] R. Shokri, M. Stronati, C. Song, and V. Shmatikov, "Membership inference attacks against machine learning models," in *Symposium on Security and Privacy (SP)*. IEEE, 2017, pp. 3–18.
- [12] Y. Aono, T. Hayashi, L. Wang, S. Moriai et al., "Privacy-preserving deep learning via additively homomorphic encryption," *IEEE Trans on Information Forensics and Security*, vol. 13, no. 5, pp. 1333–1345, 2017.
- [13] Y. Lin, S. Han, H. Mao et al., "Deep gradient compression: Reducing the communication bandwidth for distributed training," arXiv preprint arXiv:1712.01887, 2017.
- [14] R. Shokri and V. Shmatikov, "Privacy-preserving deep learning," in Proc. 22nd ACM computer and communications security, 2015, pp. 1310– 1321
- [15] M. Chen, N. Shlezinger, H. V. Poor, Y. C. Eldar, and S. Cui, "Communication-efficient federated learning," *Proc. National Academy of Sciences*, vol. 118, no. 17, 2021.
- [16] Y. Li, J. Park, M. Alian et al., "A network-centric hardware/algorithm co-design to accelerate distributed training of deep neural networks," in IEEE Int. Symp. Microarchitectures, 2018, pp. 175–188.
- [17] F. Seide, H. Fu, J. Droppo et al., "1-bit stochastic gradient descent and its application to data-parallel distributed training of speech dnns," in Fifteenth Ann. Conf. of the Int. speech communication association, 2014

- [18] M. Abadi, A. Chu, I. Goodfellow et al., "Deep learning with differential privacy," in Proc. ACM SIGSAC Conf. on computer and communications security, 2016, pp. 308–318.
- [19] K. Wei, J. Li, M. Ding et al., "Federated learning with differential privacy: Algorithms and performance analysis," *IEEE Trans. on Infor*mation Forensics and Security, vol. 15, pp. 3454–3469, 2020.
- [20] K. Bonawitz, V. Ivanov, B. Kreuter et al., "Practical secure aggregation for privacy-preserving machine learning," in Proc. ACM SIGSAC Conf. on Computer and Communications Security, 2017, pp. 1175–1191.
- [21] W. Diffie and M. Hellman, "New directions in cryptography," *IEEE Trans. on Information Theory*, vol. 22, no. 6, pp. 644–654, 1976.
- [22] J. Kiefer and J. Wolfowitz, "Stochastic estimation of the maximum of a regression function," *The Annals of Mathematical Statistics*, pp. 462– 466, 1952.
- [23] S. Ruder, "An overview of gradient descent optimization algorithms," arXiv preprint arXiv:1609.04747, 2016.
- [24] A. F. Aji and K. Heafield, "Sparse communication for distributed gradient descent," in *Proc. Conf. on Empirical Methods in Natural Language Processing*, 2017, pp. 440–445. [Online]. Available: https://aclanthology.org/D17-1045
- [25] H. Xu, C.-Y. Ho, A. M. Abdelmoniem et al., "Grace: A compressed communication framework for distributed machine learning," in 2021 IEEE 41st Int. Conf. on Distributed Computing Systems (ICDCS), 2021, pp. 561–572.
- [26] C.-Y. Chen, J. Ni, S. Lu et al., "Scalecom: Scalable sparsified gradient compression for communication-efficient distributed training," Advances in Neural Information Processing Systems, vol. 33, pp. 13551–13563, 2020.
- [27] S. Shi, Q. Wang, K. Zhao et al., "A distributed synchronous sgd algorithm with global top-k sparsification for low bandwidth networks," in *IEEE Int. Conf.*, 2019, pp. 2238–2247.
- [28] A. Sergeev and M. Del Balso, "Horovod: fast and easy distributed deep learning in tensorflow," arXiv preprint arXiv:1802.05799, 2018.
- [29] A. Paszke, S. Gross, S. Chintala et al., "Automatic differentiation in pytorch," Openreview, 2017.
- [30] M. Lochter and J. Merkle, "Elliptic curve cryptography (ecc) brainpool standard curves and curve generation," IETF, Tech. Rep., 2010.
- [31] A. Krizhevsky, "Learning multiple layers of features from tiny images," University of Toronto, Tech. Rep., 2009.
- [32] Y. Le and X. Yang, "Tiny imagenet visual recognition challenge," CS 231N, vol. 7, no. 7, p. 3, 2015.
- [33] D. P. Kingma and J. Ba, "Adam: A method for stochastic optimization," arXiv preprint arXiv:1412.6980, 2014.
- [34] L. Biewald, "Experiment tracking with weights and biases," 2020, software available from wandb.com.