# System and Network Engineering Research for Big Data eSciences


### Cees de Laat

Paola Grosso Ana Oprescu Marc MakkesRalph Koning Leon Gommans Fahimeh Alizadeh Cees de Laat Pieter Adriaans Cosmin Dumitru Pieter Adriaans
Yuri Demchenko
Rob Meijer Karel van der Veldt
Reggie Cushing
Rudolf Strijkers Miroslav Zivkovic
Jan Sipke van der Veen
Juga Jebessa Spiros Koulouzis Hao Zhu
Jeroen van der Ham
Jeroen van der Ham Naod Duga Jebessa Sp Jaap van Ginkel Mikolaj Baranowski Steven de Rooij
Ngo Tong Canh Souley Madougou Paul Klint
Adianto Wibisono Magiel Bruntink Magiel Bruntink
Anna Varbanescu Marijke Kaat
SijmHans Dijkman Gerben de Vries
Adam Belloum Arno Bakker Marian Bubak
Daniel Romao Erik-Jan Bos Peter Bloem

# From King's Dutch Academy of Sciences The Dutch Research Agenda

"Information technology (IT) now permeates all aspects of public, commercial, social, and personal life. bank cards, satnav, and weather radar... IT has become completely indispensable."

"But to guarantee the reliability and quality of constantly bigger and more complicated IT, we will need to find answers to some fundamental questions!"



### Context

- Cyber infrastructure components become more and more programmable, complex and online.
- Applications in science and society have diverse needs.
- Use of infrastructure resources in applicationspecific ways must be enabled.



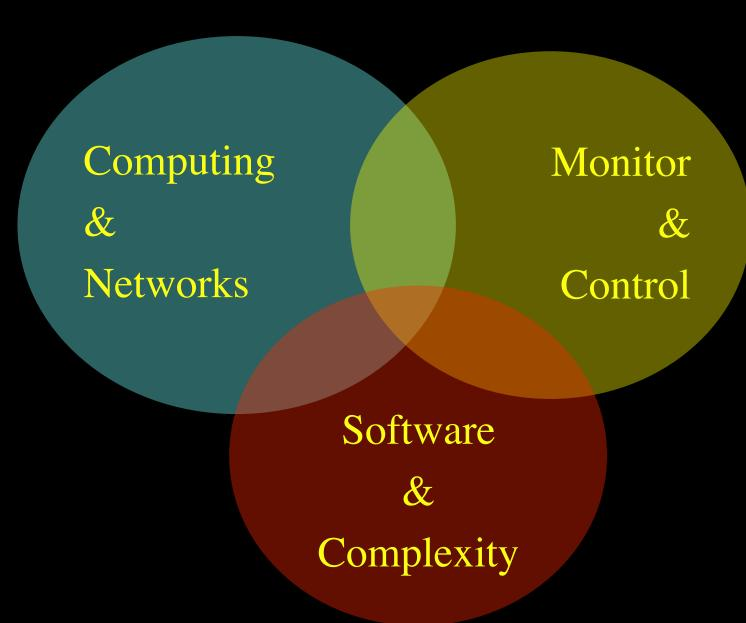
# Mission

Can we create smart and safe data processing infrastructures that can be tailored to diverse application needs?

- Capacity
  - Bandwidth on demand, QoS, architectures, photonics, performance
- Capability
  - Programmability, virtualization, complexity, semantics, workflows
- Security
  - Anonymity, integrity of data in distributed data processing
- Sustainability
  - Greening infrastructure, awareness
- Resilience
  - Systems under attack, failures, disasters



# SNE Section Themes





# SNE Section Structure De Laat De Laat Meijer Grosso Belloum Varbanescu Bubak Adriaans & Klint

# SNE - EDU - impact

Master SNE
30-50 stud/year
De Laat Koymans
de Laat, Grosso, Belloum

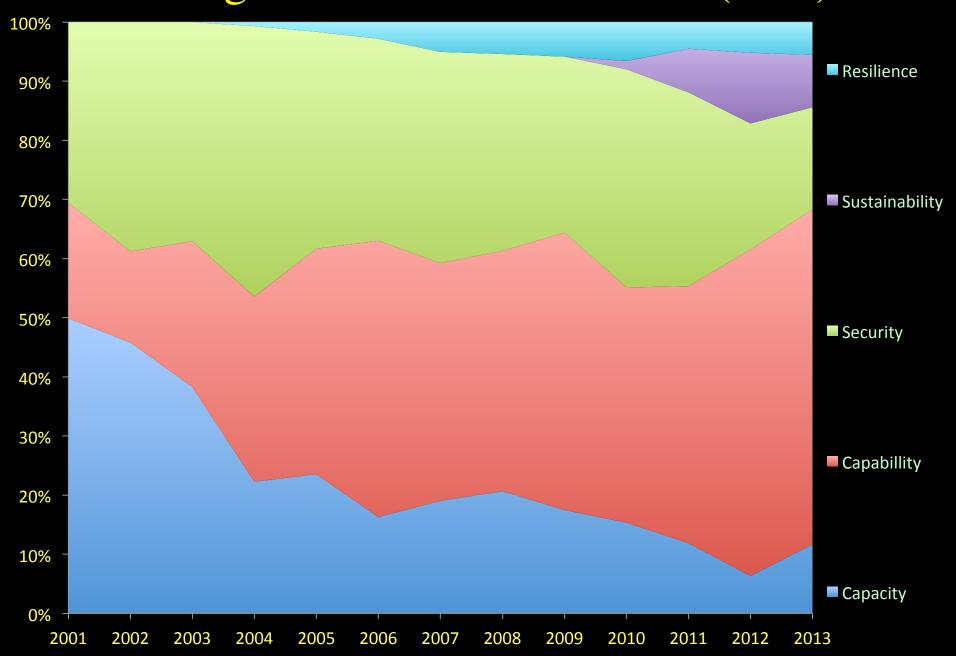
Meijer Bubak

Bachelor Informatica, Grosso & Belloum

Master CS – HPC, Grosso, Varbanescu, Meijer, Belloum

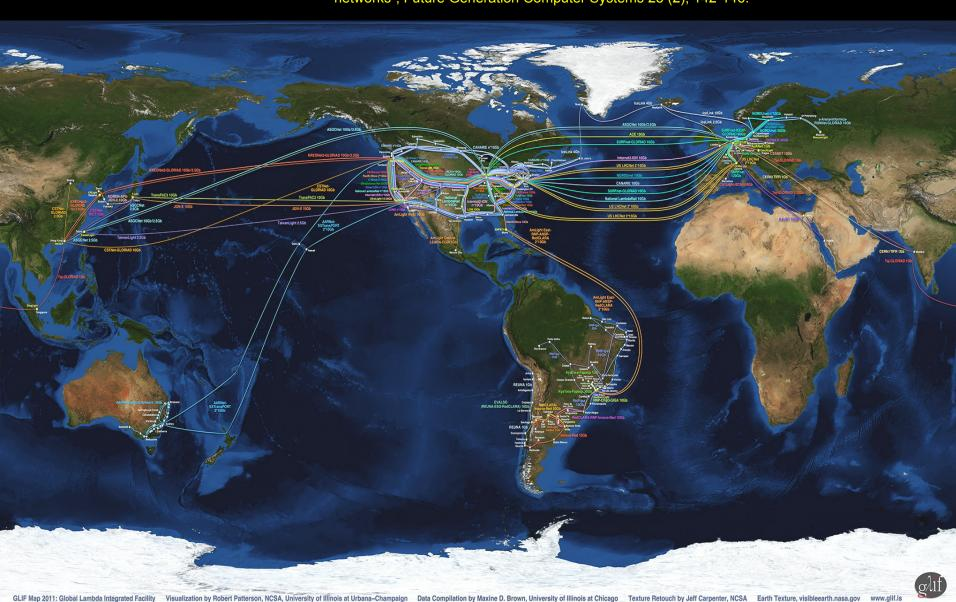
Adriaans Master SE 50-70 stud/year Klint, Dekkers

# Strategic Research Focus Shift (fte's)



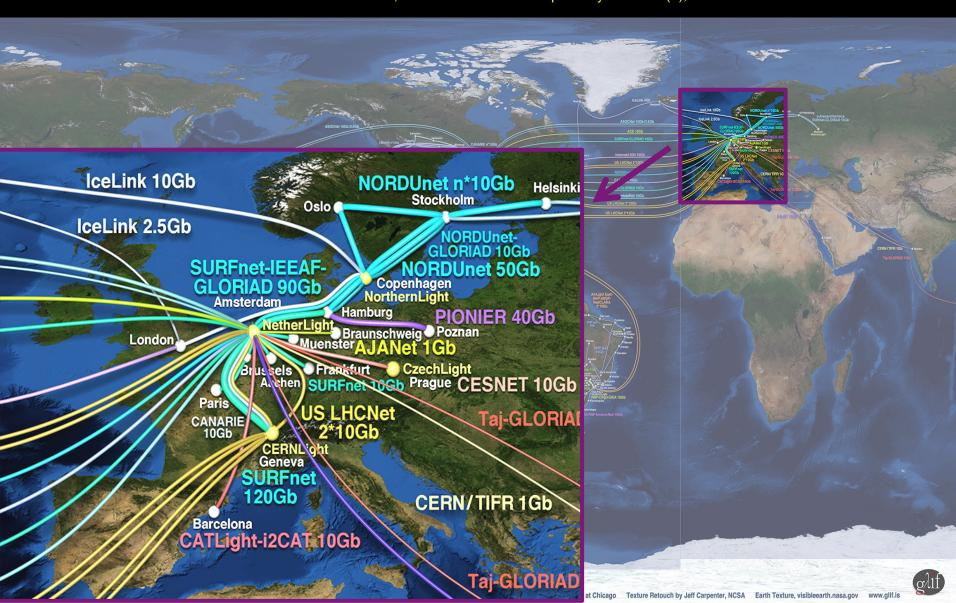
# The GLIF – LightPaths around the World

F Dijkstra, J van der Ham, P Grosso, C de Laat, "A path finding implementation for multi-layer networks", Future Generation Computer Systems 25 (2), 142-146.




### Amsterdam is a major hub in The GLIF

F Dijkstra, J van der Ham, P Grosso, C de Laat, "A path finding implementation for multi-layer networks", Future Generation Computer Systems 25 (2), 142-146.



# ExoGeni @ OpenLab - UvA

Installed and up June 3th 2013



#### TNC2013 DEMOS JUNE, 2013

DEMO	TITLE	OWNER	AFFILIATIO	N E-MAIL	A-SIDE	Z-SIDE	PORTS(S) MAN LAN	PORTS(S) TNC2013	DETAILS
1	Big data transfers with multipathing, OpenFlow and MPTCP	Ronald van der Pol	SURFnet	ronald.vanderpol@surfnet.nl	TNC/MECC, Maastricht NL	Chicago, IL	Existing 100G link between internet2 and ESnet	2x40GE (Juniper)+ 2x10GE (OME6500)	In this demonstration we show how multipathing, Openiflow and Multipath TCP (MPTCP) can help in large file transfers between date centres (Musatrich and Chicago). An Openiflow application provisione multiple paths between the services and HPTCP and to use on the services to instructionary send multiple paths between the services and HPTCP and to use on the researchest to both the C Send provides 2000 between MML LAN and Startight. Act and USI KHOM provides additional STARS.
2	Visualize 100G traffic	Inder Monga	ESnet	imonga@es.net					Using an SHMP feed from the Juniper switch at TNC2013,and/or Brocade AL25 node in MANLAN, this demo would visualize the total traffic on the link, of all demos aggregated. The network diagram will show the transatlantic topology and some of the demo topologies.
3	How many modern servers can fill a 100Gbps Transatlantic Circuit?	Inder Monga	ESnet	imonga@es.net	Chicago, III	TNC showfloor	1x 100GE	8x 10GE	In this demonstration, we show that with the proper tuning and tool, only 2 hosts on each continent can generate almost 800tps of mathic. Each server has 4 NO NOS connected to 4 400 virtual cross, and has perford summing to generate further. Each in now "(port? furnings) and presents further. Each in now "(port? furnings) and respect resources for cut all in beta; combines the best features from other tools such as iperf, nuttice, and neigher. See: https://my.es.net/demos/toc2015/
4	First European ExoGENI at Work	Jeroen van der Ham	UvA	vdham@uva.nl	RENCI, NC	UvA, Amsterdam, NL	1x 10GE	1x 10GE	The ExoGENI racks at RENCI and U.A. will be interconnected over a 190 pipe and be on continuously, showing GENI connectivity between Amsterdam and the rest of the GENI nodes in the USA.
5	Up and down North Atlantic @ 100G	Michael Enrico	DANTE	michael.enrico@dante.net	TNC showfloor	TNC showfloor	1x 100GE	1x 100GE	The DANTE 1900E test set will be placed at the TNC2013 showfloor and connected to the Juniper at 1900. When this demo is numbing a loop (ii) MAN LAY's Broades watch will ensure that the traffic sent to MAN LAY reams to the showfloor. On display is the throughout and RTY (to show the traffic traveled the Atlantic twice)



Connected via the new 100 Gb/s transatlantic To US-GENI



#### OpenLab Demonstration:

#### Optimizing the Cloud Data Processing Problem.

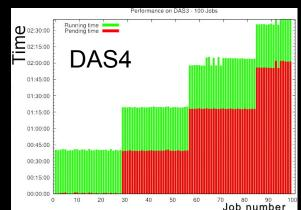
If computing is 'infinite' and movable, then workflows and applications can **program** the network.

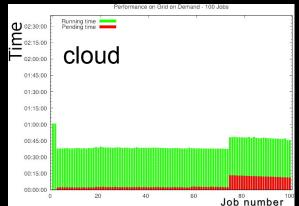
You can introduce new metrics when creating and optimizing these infrastructures (e.g power consumption)

R.Strijkers, W.Toorop, A.van Hoof, P.Grosso, A.Belloum, D.Vasuining, C. de Laat, R. Meijer, "AMOS: Using the Cloud for On-Demand Execution of e-Science Applications", In: Proc. eScience2010 conf, Dec. 2010.

Y. Demchenko, C.Ngo, M.Makkes, R.Strijkers, C. de Laat, "Defining Inter-Cloud Architecture for Interoperability and Integration.", 3th intl conf on Cloud Computing, GRIDs, and Virtualization (CLOUDCOM 2012), July 22-27, 2012, Nice,

#### **Grid-on-demand**





#### **User programmable networks**



# Collaborations & Connections

Scientific Inst.

I2CAT DANS
eScience\_center
HealthGrid/MaatG
KNMI/ORFEUS IBBT
Fraunhofer
ASTRON
ESA

Art-Societal
Blender
Mediagilde
Technicolor
Sandberg Instituut
Holland\_Festival
IDFA NFTA
De Waag

Universities

KEYO

Cardiff\_Univ

ETHZ AIT TUBS

U-Leiden UEssex

VU TUD UNC

ELTE NTUA

UCSD UIC

GWU

Fora
ISOC W3C
IETF OGF TMF
CineGrid

Internet
SURFnet
DANTE SARA
DFN PSNC
INRIA GARR

TNO Dell
CIENA NORTEL
CISCO Philips
ADVA Logica
KPN KPMG
NXW SAP
Elsevier

# Research funding 2009-2013





Eu-Phosphorus



NCF NCF-std support



GigaPort, Research on Networks



VL-e



E-Science bridging



CineGrid Amsterdam





EU-GN3





**EU-NOVI** 





**EU-Geysers** 





DAS3, DAS4





**EU-ENVRI** 



**NWO-GreenClouds** 



COMMIT/ WP 20.1, 20.3, 23.1, 23.2





McGillavry fellowship





EuroBrazil



BOSS



MOTE GN3plus call



OpenLab



### Research direction

- Control of Infrastructure
- Information on Infrastructure
- Virtualization
- Networked data processing
- Sustainability & Complexity

### Events on the horizon

- I4DW & DSRC
  - Launch Nov 13
- PIRE & OpenScienceDataCloud.org
  - Workshop June 2014 @ UvA
- Research Data Alliance
  - Conference in Amsterdam Sept 2014



# The constant factor in our field is Change!

The 50 years it took Physicists to find one particle, the Higgs, we came from:

Fortran, COBOL, RSX11M, Unix, c, SmallTalk, DECnet, TCP/IP, c++, Internet, WWW, ATM, Semantic Web, Photonic networks, Google, Twitter, grid, cloud, SDN, Data^3, App's

to:

DDOS attacks destroying Banks and Bitcoins.

#### Conclusion:

Need for Safe, Smart, Resilient Sustainable Infrastructure.

## LINKS

- <a href="http://sne.science.uva.nl">http://sne.science.uva.nl</a>
- http://www.os3.nl/
- http://i4dw.nl/
- http://dsrc.nl/
- http://sne.science.uva.nl/openlab/
- http://pire.opensciencedatacloud.org
- http://staff.science.uva.nl/~delaat/pire/
- https://rd-alliance.org

