ICT to support the transformation of Science in the Roaring Twenties

Cees de Laat


<u>Systems and Networking Laboratory</u> <u>Complex Cyber Infrastrure group</u> <u>University of Amsterdam</u>



×X×

ICT to support the transformation of Science in the Roaring Twenties





From Wikipedia: The Roaring Twenties refers to the decade of the 1920s in Western society and Western culture. It was a period of economic prosperity with a distinctive cultural edge in the United States and Western Europe, particularly in major cities such as Berlin, Chicago, London, Los Angeles, New York City, Paris, and Sydney. In France, the decade was known as the "années folles" ('crazy years'), emphasizing the era's social, artistic and cultural dynamism. Jazz blossomed, the flapper redefined the modern look for British and American women, and Art Deco peaked....

This period saw the large-scale development and use of automobiles, telephones, movies, radio, and electrical appliances being installed in the lives of thousands of Westerners. Aviation soon became a business. Nations saw rapid industrial and economic growth, accelerated consumer demand, and introduced significantly new changes in lifestyle and culture. The media focused on celebrities, especially sports heroes and movie stars, as cities rooted for their home teams and filled the new palatial cinemas and gigantic sports stadiums. In most major democratic states, women won the right to vote. The right to vote made a huge impact on society.

Transformations

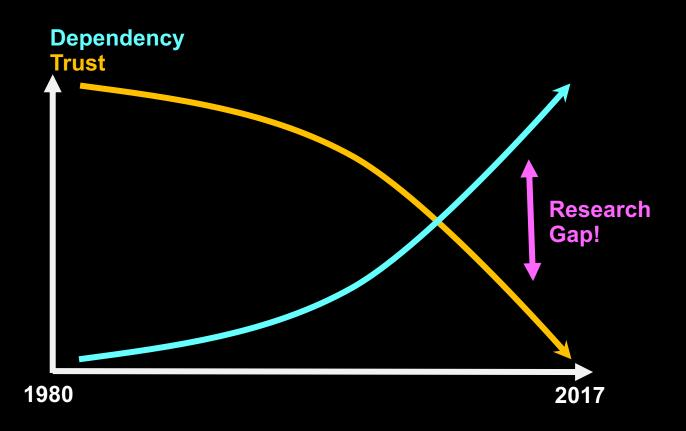
- Internet
- Computing
- Data
- Science

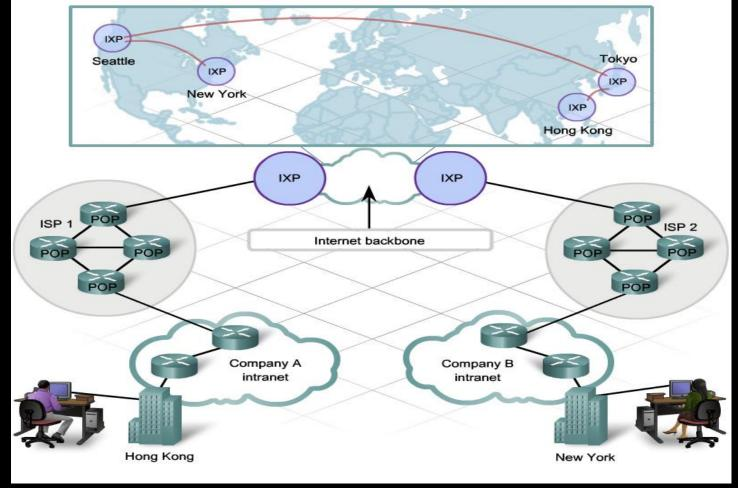


Transformations

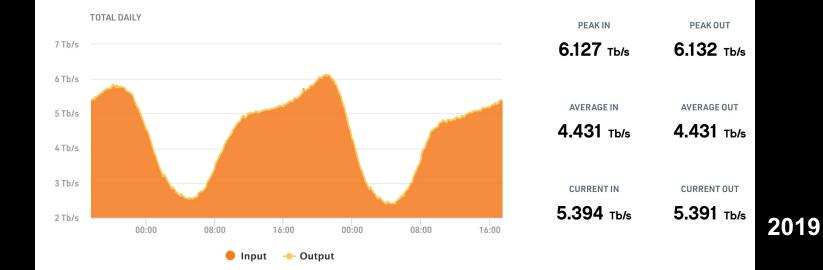
- Internet
 - From end to end to client server bubbles
- Computing
- Data
- Science

Fading Trust in Internet



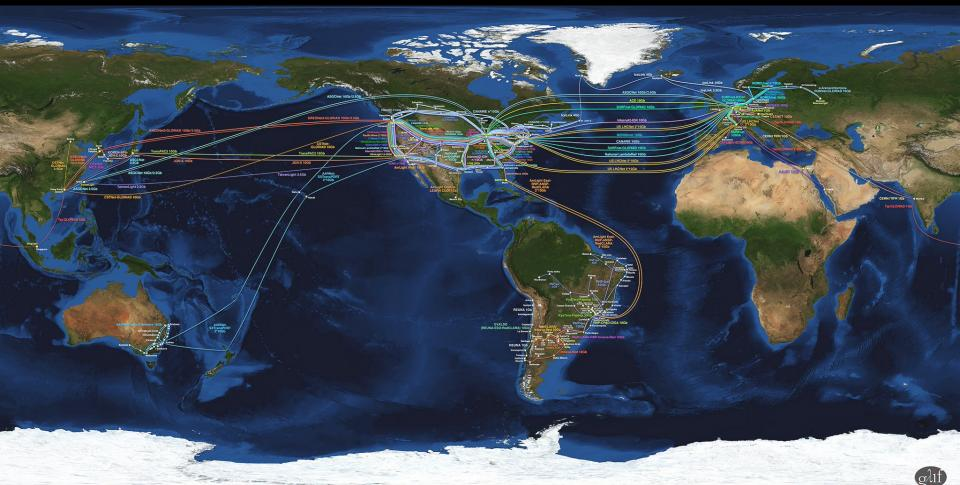



SE Internet Backbone






The GLIF – LightPaths around the World





A cable landing station may or may not be required, depending on whether, for example, the submarine cable requires power to power submarine repeaters or amplifiers. The voltages applied to the cables can be high **3,000 to 4,000 volts** for a typical trans-Atlantic telecommunications cable system, and 1,000 volts for a cross-channel telecommunications cable system. Submarine power cables can operate at many kilovolts: for example, the <u>Fenno-Skan power cable operates at 400 kV DC</u>.



SE Undersea Cable HV

Multiple colors / Fiber

Per fiber: ~ 80-100 colors * 50 - 100 GHz Per color: 10 - 40 - 100 - 200 - 400 Gbit/s Max total: ~20 Tbit/s = ~2 Tbyte/s

Wavelength Selective Switch

White T is!

glass prism


SE

New: Hollow Fiber! → less RTT!



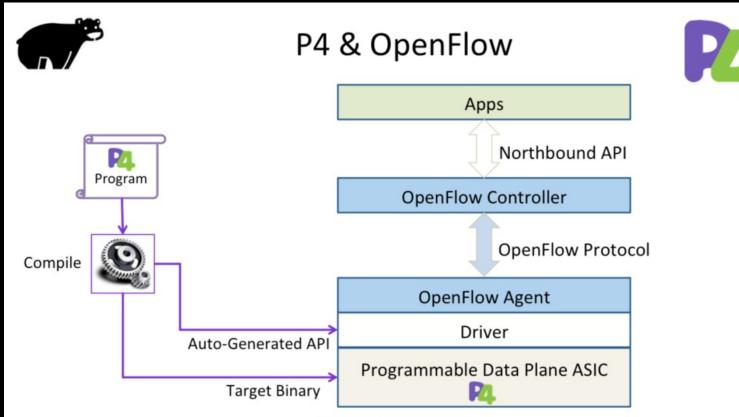
Draadloze netwerken



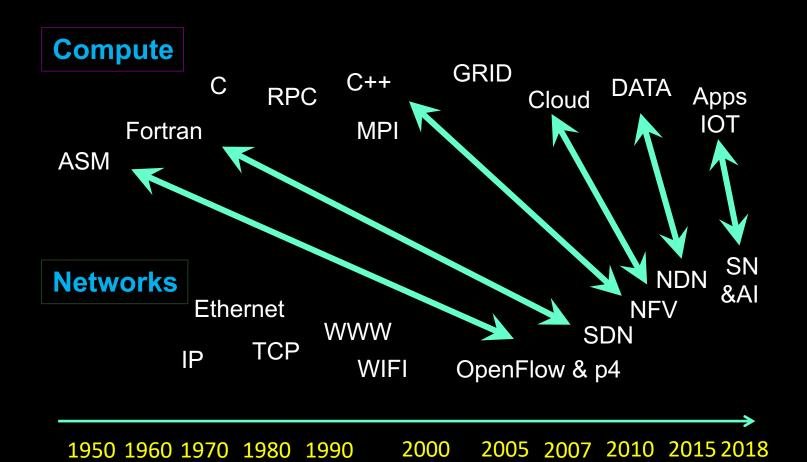


COPYRIGHT : MORTEN INGEMANN

protocol LAN due to the easy comparison and convenience in the **digital home**. While consumer PC products has just started to migrate to a much higher bandwidth of 802.11n wireless LAN now working on next-generation standard definition is already in progress.

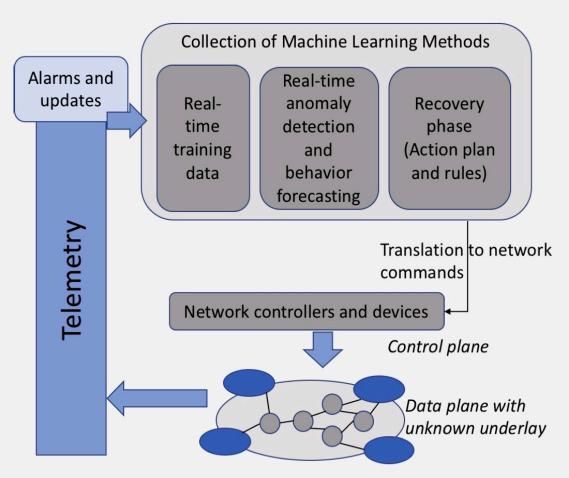


TimeLine



Example 1: Optimizing Network Traffic with Machine Learning

Exascale and increasingly complex science applications are exponentially raising demands from underlying DOE networks, such as traffic management, operation scale, and reliability constraints. Networks are the backbone to complex science workflows, ensuring data are delivered securely and on time for important computations to happen. To optimize these distributed workflows, networks are required to understand end-toend performance needs in advance and be faster, efficient, and more proactive, anticipating bottlenecks before they happen. However, to manage multiple network paths intelligently, various tasks, such as pre-computation and prediction, must be done in near real time. ML provides a collection of algorithms that can add autonomy and assist in decision making to sup-




Internet moves from IXP's into datacenters

LIMITED TIME OFFERS

Bundles

&

Fragmentation





The Trend

- Internet used to be end user to end user or service
 - Meshed network
 - Internet exchanges
 - Net Neutrality
- It is becoming end user to data center
 - Internal data center "meet me" rooms
 - Data centers interconnect based on business
 - Less and less data via Internet exchanges
 - Neutrality may get violated by filtering, policing
- And we are back where we started, a bundled phone system.

Transformations

- Internet
 - From end to end to client server bubbles
- Computing
 - From Dinosaurs to Ant Colonies
- Data
- Science







Some progress





? 540 MHz ? MFlops 1000 MByte memory 16000 MByte ssd 0,0012 kWh – 18 h

2018

80 MHz 160 MFlops 8 MByte memory 300 MByte disks 120 kW



1976

SC





Change in computing

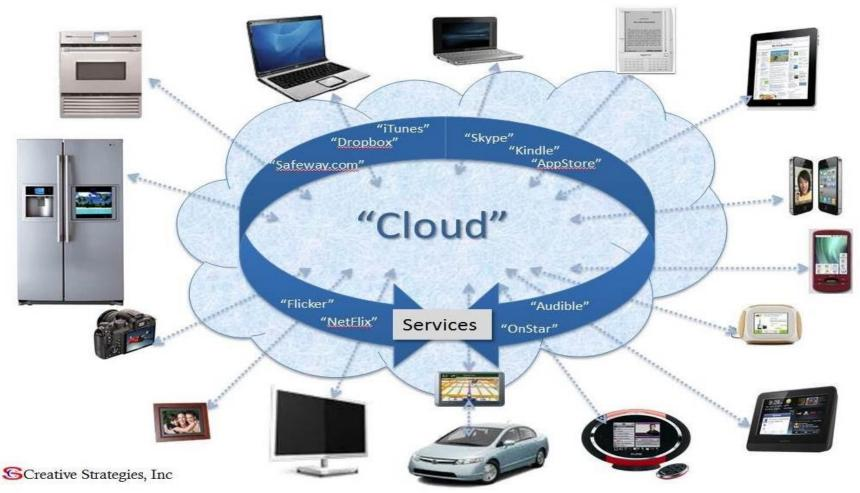
- Early days a few big Supercomputers

 Mostly science domain
- Via grid to commercial cloud
 - AWS, Azure, Google Cloud, IBM, Salesforce
 - The big five: Apple, Alphabet, Microsoft, Facebook and Amazon
 - Computing has transformed into an utility
- Data => Information is the key





Internet of Things




Transformations

- Internet
 - From end to end to client server bubbles
- Computing
 - From Dinosaurs to Ant Colonies
- Data
 - From putting Data in the Cloud to getting it back
- Science

Now, how do we get and use data?

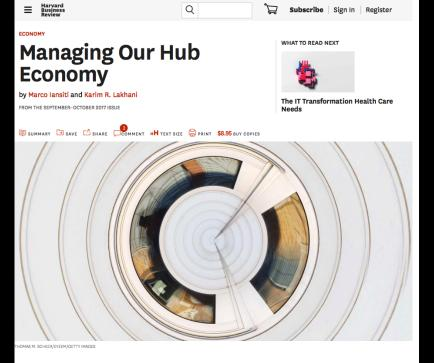
2019 This Is What Happens In An Internet Minute



- Move towards streaming
 - Netflix
 - youtube
- Same in science world
 - SKA / LOFAR
 - Light Source
 - Environmental (Marine, Meteorology, ...)
- Data is not always huge
 - Sometimes it is very complex
 - Some example:
 - biodiversity

Harvard Business Review





I. The Problem

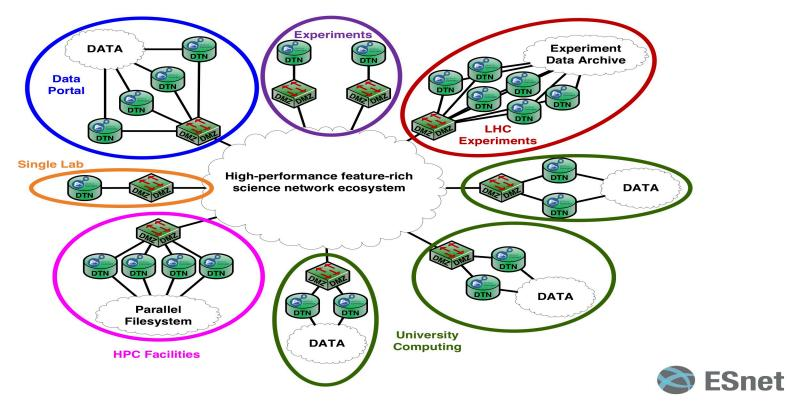
The global economy is coalescing around a few digital superpowers. We see unmistakable evidence that a winner-takeall world is emerging in which a small number of "hub firms" including Alibaba, Alphabet/Google, Amazon, Apple, Baidu, Facebook, Microsoft, and Tencent—occupy central positions. While creating real value for users, these companies are also capturing a disproportionate and expanding share of the value, and that's shaping our collective economic future. The very same technologies that promised to democratize business are now threatening to make it more monopolistic. Data value creation monopolies

Create an equal playing field

Sound Market principles

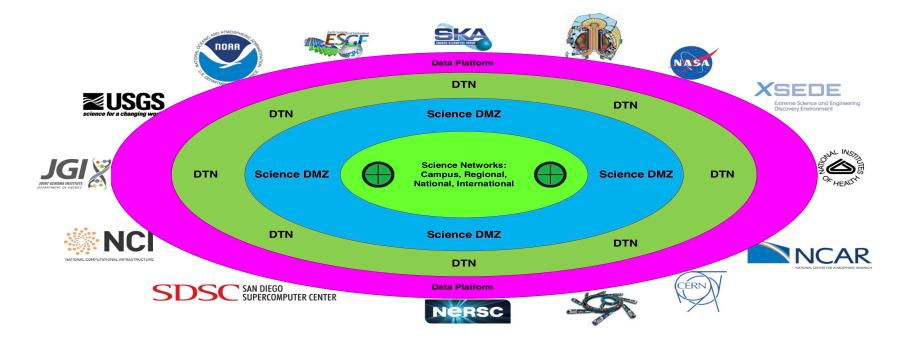
https://hbr.org/2017/09/managing-our-hub-economy

Science DMZs for Science Applications



Courtesy Eli Dart, ESnet

Data Ecosystem – Concentric View

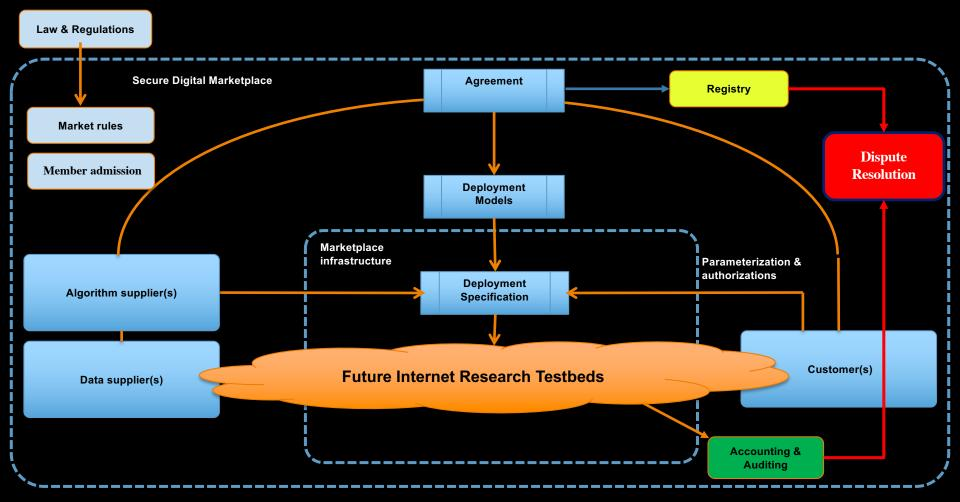




Data Sharing: Main problem statement

- Organizations that normally compete have to bring data together to achieve a common goal!
- The shared data may be used for that goal but not for any other!
- Data or Algorithms may have to be processed in foreign data centers.
 - How to organize alliances?
 - How to translate from strategic via tactical to operational level?
 - How to enforce policy using modern Cyber Infrastructure?
 - What are the different fundamental data infrastructure models to consider?

Secure Digital Market Place Research



Big Data Sharing use cases placed in airline context

Global Scale



City / regional Scale



Campus / Enterprise Scale Cargo Logistics Data (C1) DaL4LoD (C2) Secure scalable policy-enforced distributed data Processing (using blockchain)

NLIP iShare project



ishare

Aircraft Component Health Monitoring (Big) Data NWO **CIMPLO project** 4.5 FTE



Cybersecurity Big Data NWO COMMIT/ SARNET project 3.5 FTE



AIR FRANCE KLM

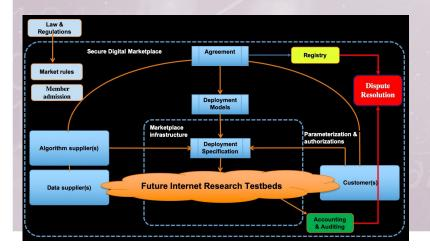
UNIVERSITY OF AMSTERDAM

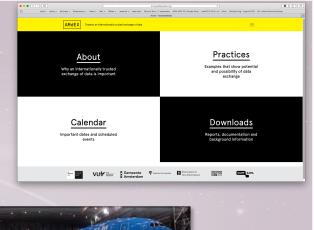
S\E

AMdEX.eu

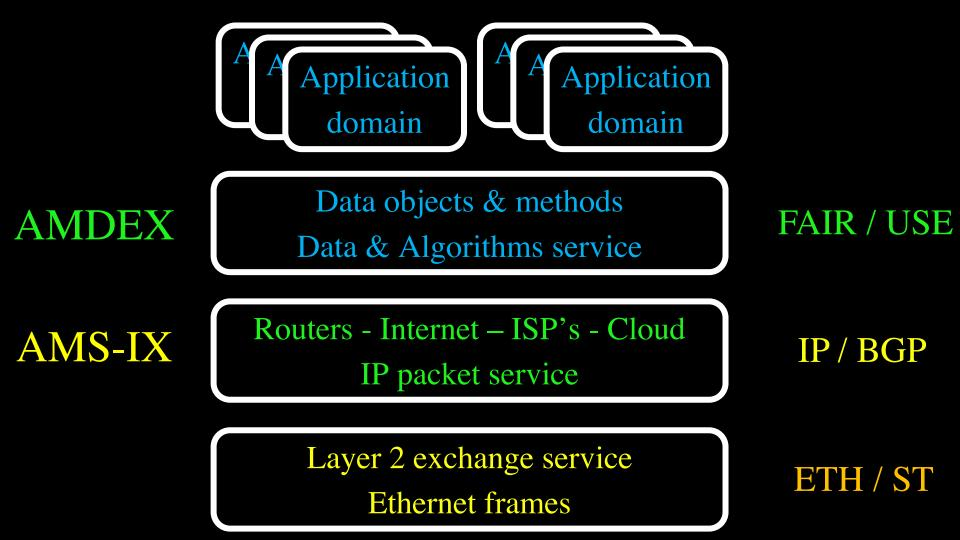
Ŵ

- Competing organisations, share data for common benefit
- Trust, Risk, data ownership & control
 - Industry: AF-KLM, Health, etc
 - Science: European Open Science Cloud
 - Society: Amsterdam Economic Board









Transformations

- Internet
 - From end to end to client server bubbles
- Computing
 - From Dinosaurs to Ant Colonies
- Data
 - From putting Data in the Cloud to getting it back
- Science
 - Pulling it all together

In most applications, utilization of **Big Data** often needs to be combined with **Scalable** Computing.



COMPUTING AT **DIVERSE SCALES**

"BIG" DATA

Enables dynamic data-driven applications

Smart Cities



Smart Manufacturing











Smart Grid and Energy Management

Disaster Resilience and Response

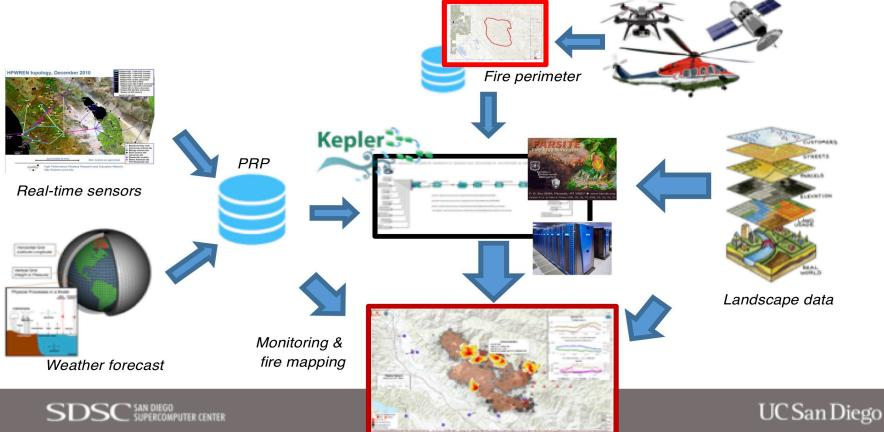


İlkay ALTINTAŞ, Ph.D.


Personalized Precision Medicine

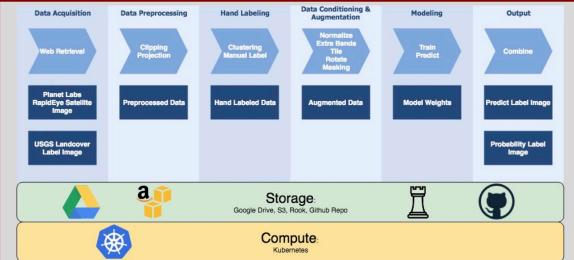


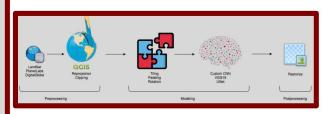
Fire Modeling Workflows in WIFIRE



One Piece of the Puzzle: Vegetation Classification using Satellite Imagery





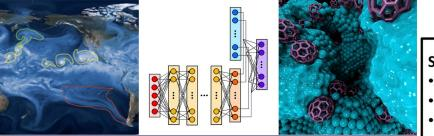




UC San Diego

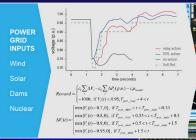


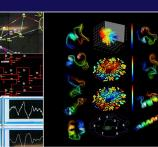
İlkay ALTINTAŞ, Ph.D.



BASIC RESEARCH NEEDS FOR Scientific Machine Learning

Core Technologies for Artificial Intelligence





Prepared for U.S. Department of Energy Advanced Scientific Computing Research

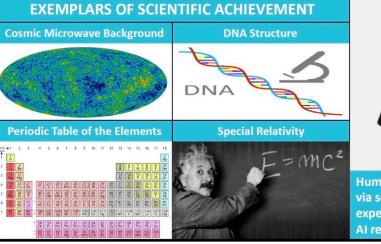
U.S. DEPARTMENT OF

Scientific Machine Learning & Artificial Intelligence

Scientific progress will be driven by

- Massive data: sensors, simulations, networks
- Predictive models and adaptive algorithms
- Heterogeneous high-performance computing

Trend: Human-Al collaborations will transform the way science is done.





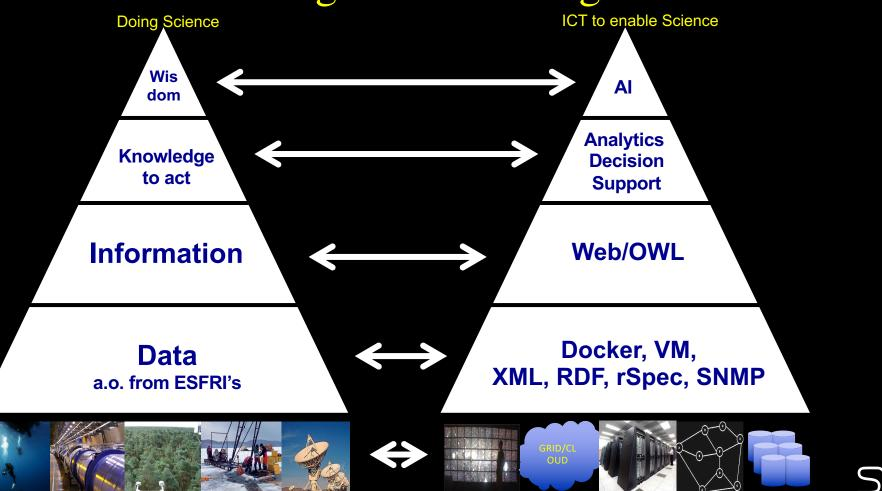
Human-AI insights enabled via scientific method, experimentation, & AI reinforcement learning.

ENERGY Office of Science

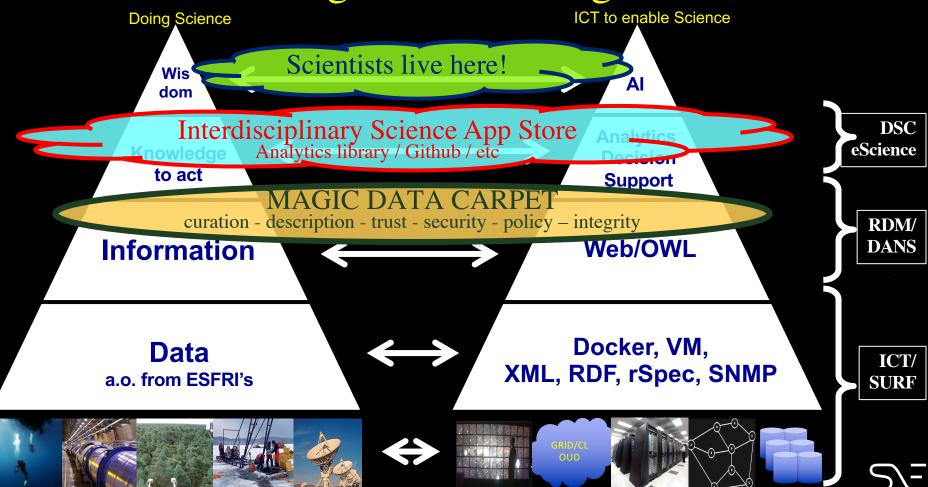
DOE Applied Mathematics Research Program Scientific Machine Learning Workshop (January 2018)

Workshop report: https://www.osti.gov/biblio/1478744

The Big Data Challenge



The Big Data Challenge



Why?



Because we can!



D¢LL

y SURF & NWC



